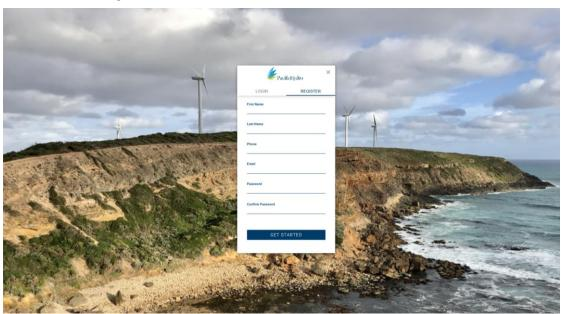


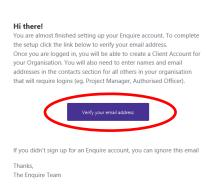
2023 Sustainable Communities Fund - online Application Instructions

1. Fill out details to register for an account here



An email will be sent to the registered email address. Click on the "verify your email" link
and login using your email address and password. (The email may go into your
spam/junk folder). If you don't receive the email or if the email link doesn't work, you
can still login here.

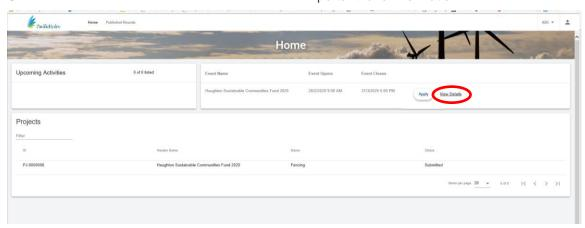




- 3. Select "Register" under the Organisation Account tab, fill in details then save
- 4. You should now see the Home screen with the available funds

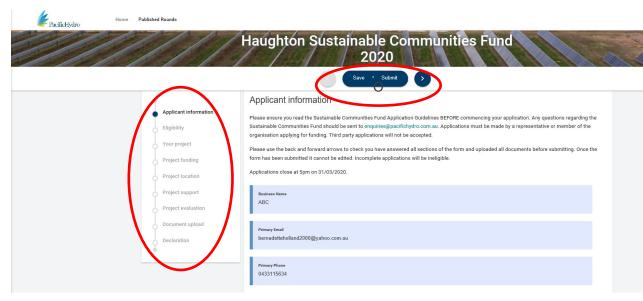


5. Under "Event Name" select "View Details" to view important fund information.



- 6. Please read the fund details as well as the Sustainable Communities Fund Guidelines before commencing your application.
- 7. One you have read these select "Apply" on the appropriate fund
- 8. Use the forward and backward arrows or left-hand menu to navigate through the form and save before exiting. Do not hit submit until all questions have been answered and all documents have been uploaded. The application cannot be edited once it has been submitted. Applications that are incomplete or without the necessary attachments will not be eligible.





9. You will receive an email confirmation with a pdf of your application.